

High Performance UK Designed CNC Routers











Touch Screen Control

Control your CNC router via touch operation (including traditional methods such as mouse and keyboard).

Windows PC

Familiar operating At the heart of the environment easy to use, not many people/ operators don't know how to use MS Windows

Powerful **Spindles**

Apollo is an aircooled 7.5kW HQD Spindle. **Impressive** perofrmance with rotational speeds of upto

T-Slot Clamping

Securely clamp awkward and warped materials high-performance with the built-in Tslot system, expanding the range of materials you can work with and improving precision.

Powerful Vacuum

Control your vacuum zones via touch - vacuum can also be automatically operated when the machine starts and stops.



Wireless **Pendant**

Control your <u>mach</u>ine with your wireless pendant for ultimate granular Including custom macro functions assigned to your pendant.



Material Location **Stops**

Automatic operation of location stops, enabling you to accurately 'locate' your work material onto the vacuum bed for same place, every

24,000rpm

Workpiece Simulation

Get a 3D view of your project and simulate processing just before cutting. Saving on waste materials by checking for errors before you commence.



Servo Drives

The Apollo range also comes with Delta Servo Drives and offers extremely accurate positional performance.



Advanced Algorithms


The system constantly reads g-code multiple steps ahead of the actual movement, analysing and adjusting pre the event. Extremely efficient operation.

www.mantechmachinery.co.uk Tel: 0121 541 1444









Fully Featured

APOLLO











Enhanced Spindle Control

Control your CNC Familia envir operation (including man traditional operamethods such as mouse and keyboard).

Familiar operating environment – easy to use, not many people/ operators don't know how to use MS Windows.

G-Code Editor

Project Duration

Easily see how long the cutting process will take with accurate time measurements.

UK Designed Electrics

All of the Apollo electrical system has been designed from the ground up by our in-house electrical design eningeers to CE/UKCA standards

Advanced CNC Technology

The Apollo CNC router series is managed by our in-house MTECH CNC Motion control system. Complete command over your CNC operations.



Robust Build Quality

With its robust design and build the apollo range is built to last. Treated and stress tested frames are designed to improve rigidity and perormance.



Multiple Bed Sizes

With popular bed sizes such as 1313, 1235, 1530, 2030, 2040 and custom systems avaialble upon request, we're sure to have a machine option for your application.



Upgrade To ATC Later

With our manual Apollo M, you're not stuck with this configuration. You can upgrade to an ATC system at any point in the future.



First Class Support

Our 5-star aftersales service is UK based and available to all of our customers if needed. Lifetime technical support via email and telephone.




2 Years Warranty

All Apollo CNC routers come with our excellent 2 years parts & labour warranty with extensions available

www.mantechmachinery.co.uk Tel: 0121 541 1444







[^]Main features











	INCLUDED		
Unrivalled control system	In-house developed MTECH CNC Motion Control		
Spindle type	7.5 KW (8hp) ER32 air-cooled spindle system – manual tool change		
Mechanical drive	Helical rack and pinion, reciprocating ball screw drives on Z.		
Drive system	Delta servo drive system – exceptional performance with lower power consumption		
Linear guide rails/carriers	HIWIN oil inject centralised linear rail lubrication.		
Material Positioning Stops/Guides	Pneumatic pop-up end stops for material location.		
Vacuum system	Yes – Multi-zone matrix bed with touch screen activation controls, including pump system and filter.		
Extraction system	Enhanced, 'Focused' dust extraction system included.		
Tool cooling	Integrated pneumatic cutter cooling/lubrication system.		
Safety features	Modular Safety fences with optical IR guarding.		
Software package	M-TECH Control & Vectric V Carve Pro (Optional AlphaCAM)		
Delivery	UK Mainland included. (offloading and siting option available if required).		
Installation	Our professional installation team will fully commission your new machine – It is the customer's responsibility to ensure they have the correct electrical and air outputs (we will advise you on what is required).		
Machine power	Voltage 380V 3ph 50hz		











Bed Sizes









Model	Bed Size
1313	1300 x 1300 mm
1325 A POLI	1300 x 2500 mm
1530	1600 x 3050 mm
2030	2050 x 3050 mm
2040	2000 x 4000 mm
Custom model	Please ask one of the team about custom sizes

Weights & dimensions

Model	Length (mm)	Height (mm)	Width (mm)	Weight (Approx) (kg)
1313	3100	2200 (2717 with dust holder fitted)	2220	1500
1325	3940	2200 (2717 with dust holder fitted)	2220	1700
1530	4547	2200 (2717 with dust holder fitted)	2500	1800
2030	4547	2200 (2717 with dust holder fitted)	2850	1995
Custom models	Please ask one of the team about custom sizes	Examples 2040, 2050, 2060		

www.mantechmachinery.co.uk

Tel: 0121 541 1444









FAQ's









Do you offer delivery, training and installation?

Yes, delivery is included (standard delivery, HIAB available upon request) to the UK mainland. Out-of-area or complex locations may incur a delivery charge. As is installation and training unless otherwise agreed.

Do you supply software with the machine?

All of our range is supplied with Vectric V Carve Pro, should you wish to upgrade to Aspire, that is also an option.

Do you offer custom bed sizes?

Yes, we can offer custom sizes should you not find a machine that would suit your processing requirements. Ask a member of our team to discuss your options.

Do you supply tooling?

We have a range of options to suit a variety of applications as tooling packs such as sign making, vehicle refittiing, cabinet making for example.